Covered Bonds follow-up Rating

ING Bank N.V.

Mortgage Covered Bond (Soft Bullet 2) Program

Creditreform ⊆ Rating

Rating Object Rating Information Rating / Outlook: ING Bank N.V., Mortgage Covered Bond (Soft Rating Update (unsolicited) AAA / Stable Bullet 2) Program Type of Issuance: Mortgage Covered Bond under Dutch law Rating Date: 19.01.2024 Issuer: ING Bank N.V. Rating Renewal until: Withdrawal of the rating Maximum validity: 01.01.2050 LT Issuer Rating: A+ (ING Bank) Rating Methodology: CRA "Covered Bond Ratings" ST Issuer Rating: L2 Outlook Issuer: Stable

Program Overview			
Nominal value	EUR 32,500 m.	WAL maturity covered bonds	6.06 Years
Cover pool value	EUR 44,595 m.	WAL maturity cover pool	15.96 Years
Cover pool asset class	Mortgages	Overcollateralization (nominal/committed)	37.22%/ 7.50%
Repayment method	Soft Bullet	Min. overcollateralization	5.00%
Legal framework	Dutch covered bonds legislation	Covered bonds coupon type	Fix (100.00%), Floating (0.00%)

Cut-off date Cover Pool information: 30.11.2023.

Rating Action

Content	
Rating Action	1
Issuer Risk	2
Structural Risk	2
Liquidity and Refinancing Risk.	5
ESG Criteria	7
Credit and Portfolio Risk	7
Cash-Flow Analysis	. 10
Counterparty Risk	.12
Appendix	. 13

This follow-up report covers our analysis of the soft bullet 2 mortgages covered bond program issued under Dutch law by ING Bank N.V. ("ING Bank"). The total covered bond issuance at the cut-off date (30.11.2023) had a nominal value of EUR 32,500.00 m, backed by a cover pool with a current value of EUR 44,595.42 m. This corresponds to a nominal overcollateralization of 37.22%. The cover assets include Dutch mortgages obligations in Netherlands.

Taking into consideration the issuer rating, our analysis of the regulatory framework, liquidity-and refinancing risks, as well as our cover pool assessment and results of the cash flow analysis, Creditreform Rating AG ("Creditreform Rating" or "CRA") affirms the covered bond program with an AAA rating. The AAA rating represents the highest level of credit quality and the lowest investment risk.

Analysts

Philip Michaelis Lead-Analyst p.michaelis@creditreform-rating.de +49 2131 109 2157

Qinghang Lin Analyst Q.Lin@creditreform-rating.de +49 2131 109 1938

Neuss, Germany

Key Rating Findings

- + Covered Bonds are subject to strict Dutch legal framework for covered bonds, and full resource of the covered bond holders to the issuer
- + Current high overcollateralization (OC) of 37.22% as of 30.11.2023
- + Covered bonds are backed by an appropriate cover asset class
- + Continuously low NPL ratio and a robust revenue growth of the issuer
- High maturity mismatch between cover assets and covered bonds

ING Bank N.V.

Mortgage Covered Bond (Soft Bullet 2) Program

Creditreform C Rating

Table1: Overview results

Risk Factor	Result
Issuer rating	A+ (rating as of 29.09.2023)
+ Legal and regulatory framework	+4 Notches
+ Liquidity and refinancing risk	+1 Notch
= Rating after 1 st uplift	AAA
Cover pool & cash flow analysis	AA-
+ 2 nd rating uplift	+/-0 Notch
= Rating covered bond program	AAA

Issuer Risk

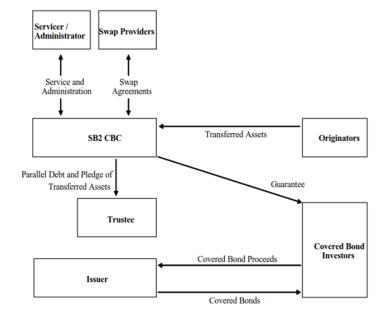
Issuer

Our rating of ING Bank N.V. covered bond program is reflected by our issuer rating opinion of ING Groep N.V. due to its group structure. CRA has upgraded the long-term rating of ING Bank from A to A+ and assigned a stable outlook in a Rating Update dated 29.09.2023. The upgrade was primarily driven by high expectations for a recovery in profits complemented by further improving cost efficiency metrics in 2023. In addition, asset quality remains a key rating strength, while the NPL ratio improved further from an already low level. Liquidity can be considered good, as a comfortable liquidity buffer is available. For a more detailed overview of the issuer rating, please refer to the issuer rating report dated 29.09.2023 published on the webpage of Creditreform rating AG.

Structural Risk

Transaction structure

Figure 1: Overview of Covered Bond emission | Source: ING Bank



Creditreform Covered Bond Rating ING Bank N.V.

Mortgage Covered Bond (Soft Bullet 2) Program

Creditreform C Rating

Legal and Regulatory Framework

In the Netherlands, the covered bond legislation initially came into force on July 1, 2008, which was amended in 2014 and implemented into national law. However, the Dutch covered bond legislation has recently been amended again to be in line with the EU Covered Bond Directive. The EU Directive has been transposed into Dutch law via the Implementation Act Covered Bond Directive of 15 December 2021, and the Implementation Decree Covered Bond Directive of 24 May 2022. Although the new regulatory frameworks significantly overlap with the old framework, some provisions of the old covered bond law will no longer apply under the new law. The new Dutch law came into force on 8 July 2022.

A comprehensive overview of the old legislation with previous amendments can be found in our initial and follow-up rating reports of ING Bank NV Mortgage Covered Bond (Soft Bullet 2) program. The following major provisions describe the current status of the Dutch covered bond legislation.

Any universal bank based in the Netherlands with a special license can issue Dutch covered bonds. The Dutch Central Bank, which grants the license, registers the issuing credit institution and the class of covered bonds in a public register. Prior to registration, the issuing credit institution has to submit a detailed report on the planned covered bond program to the Dutch Central Bank and confirm that all regulatory and legal requirements are satisfied. After the registration, the Dutch Central Bank is in charge of the regulatory monitoring of covered bond programs in line with Article 129 CRR, both off-site as well as on-site. On a regular basis, the Dutch Central Bank checks the overcollateralization ratios and examines the compliance with relevant eligibility criteria and their documentation. In case of any violation with respect to regulatory and legal requirements, the Dutch Central Bank can impose a penalty, deregister an existing issuer and proscribe the issuer from issuing new covered bonds, or deny a new issuer its registration.

Insolvency Remoteness and Asset Segregation

In the Netherlands, the issuer has to guarantee that the cover assets will be transferred and sold to a separate, non-affiliated, independent legal entity -- the Covered Bond Company (CBC). In case of issuer default, the CBC ensures the payment of both interest and principal to the covered bond holders (covered bond guarantee). The CBC is set up for one single covered bond program and is usually managed by a Security Trustee. The CBC can provide a right of retention of the cover assets to the Security Trustee. Furthermore, the CBC can negotiate about the organization and management of cover assets with different involved parties, like derivative counterparties, the servicer of the asset monitor and so on. However, the CBC has no banking licence and is not allowed to handle claims that rank *pari passu* or senior to covered bond holders, except it affects management, risk management, liquidity, payment and treatment of corresponding covered bonds and eligible cover assets.

Consequently, covered bond holders have direct, unsubordinated and unsecured claim against the issuer, which is guaranteed by the CBC, and a claim against the CBC secured by the right of pledge on the cover assets. In case of issuer default, the Security Trustee can, if commissioned by the covered bond holders, accelerate the covered bonds against the issuer after an issuer default, but not against the CBC. Revenues from the outstanding debts will be added to the cover pool and used by the CBC to ensure the interest and principal payments to the covered bond holders in a timely manner.

ING Bank N.V.

Mortgage Covered Bond (Soft Bullet 2) Program

Creditreform C Rating

Cover Pool Monitor

In the Netherlands, the issuer requires to appoint an internal or external cover pool monitor before the first covered bonds issuance under a covered bond program. The external cover pool monitor has to be fully independent and has no links with the bank or the external accountant of the bank. However, the internal cover pool monitor can have ties with the issuing bank, including the external accountant of the bank, but has to be independent from the credit decision process of the bank. The cover pool monitor has to check, at least annually that the issuing banks meet the regulatory requirements of the covered bond programs such as asset segregation, cover assets, derivative contracts, maturity extension, asset coverage and liquidity coverage. In both cases, the issuing bank ensure that the monitoring of the asset coverage and liquidity coverage requirements will continue to take place in the event of a resolution or bankruptcy of the bank.

The issuer has to ascertain that all requirements are achieved and has to report it to the Dutch Central Bank on a regular basis. Regarding investor information, it is obligatory to quarterly disclose information that is sufficiently detailed to allow investors to assess the profile and risk of covered bond programs and carry out due diligence. Furthermore, the issuer has to publish the nominal value of the issued covered bonds, the amount and structure of cover assets, the various coverage ratios, the ratio with respect to the liquidity buffer, the retention period of covered bonds and the cover pools, the amount of non-performing cover assets and derivative counterparties, etc. In practice, Dutch covered bond issuers disclose each month investor reports on their website, while they also have elaborated the Harmonized Transparency Template.

Special Administrator

In case of issuer default or any other crisis with respect to covered bonds, the Dutch covered bond legislation does not provide for the appointment of a special administrator; the Security Trustee and the CBC guarantee the ongoing management of the cover pool. However, the Dutch law ensures the co-operation and exchange of data and intelligence between the Dutch supervisor with EU, the European Supervisory Authorities (i.e., EBA, ESMA, EIOPA), the Single Resolution Board (SRB) and the European Systemic Risk Board (ESRB), if necessary for the performance of their duties.

Eligibility Criteria

The Dutch Covered Bond law requires that at least 80% of the cover assets shall consist of one type of the primary cover assets as set out in CRR Article 129, paragraph 1(a)-(g). Eligible cover assets are residential mortgage loans with a maximum LTV of 80%, commercial mortgage loans with a maximum LTV of 60%. Claims owed or guaranteed by the public sector, central banks, multilateral development banks or international organisations in line with Article 129 CRR are also eligible cover assets. Furthermore, assets that can be made eligible under a Ministerial Regulation can be included in the cover pool as well. Substitution assets are permitted up to a limit of 20% of the cover pool. Eligible for substitution assets are one or more of the types of eligible cover assets under CRR Article 129(1)(a-g).

The geographical scope of legitimate cover assets as well as collateral related to cover assets are confined to EEA countries. In practice, the primary cover assets backing the Dutch covered bond programs consist of only Dutch mortgage loans.

ING Bank N.V.

Mortgage Covered Bond (Soft Bullet 2) Program

Creditreform ⊆ Rating

Under the new law, covered bonds have to be secured by only one type of primary asset classes in the cover pool, i.e. mixed cover pools comprised of both residential and commercial mortgage loans in one single covered bond program is not allowed anymore. In practice, all the Dutch covered bond programs are currently secured solely by residential mortgage loans.

The Dutch law requires that assets have to be valued at or below the market value or the mortgage lending value. In practice, the value of Dutch properties are based on the market value. Residential mortgages with an LTV exceeding 80% will only be recognised up to an 80% LTV in order to comply with the CRR requirements. In case the mortgages with an LTV higher than 80% are included in the cover pool, these mortgage loans will only count for a maximum of 80% in the asset cover test. The difference between the actual (higher) LTV and the 80% maximum will serve as additional credit enhancement.

Summary Structural Risk

In general, the Dutch covered bond legislation defines the legal basis for covered bond programs in the Netherlands, it defines clear rules to mitigate risks in particular regarding: insolvency remoteness, asset segregation, investor's special claim vis-à-vis other creditors, post issuer insolvency or resolution, among other provisions.

We consider the structural framework in the Netherlands as positive, accomplishing an adequate set of rules for Dutch covered bonds. Due to those reasons, we set a rating uplift of (+4) notches.

Liquidity and Refinancing Risk

Minimum Overcollateralization

Regarding OC, the new law provides for two coverage requirements to be fulfilled as follows:

- A 100% coverage requirement related to all liabilities, where the total nominal value of all
 payment claims arising from the cover assets is at least equal to the total nominal value of
 the liabilities (which includes interest and principal amounts due on the outstanding covered bonds, the payment obligations related to derivative contracts in the cover pool and
 expected costs related to maintenance and management for the potential winding-down of
 the covered bond program).
- 2. A 105% coverage requirement related to the outstanding covered bonds, where the nominal value of the cover assets has to be equal to at least 100% of the total nominal value of the outstanding covered bonds ('nominal principle'). Furthermore, the total nominal value of the cover assets should be at least 5% higher than the total amount of outstanding covered bonds. When calculating the 105% overcollateralization requirement Article 129 (1) a-g has to be taken into account, which means that the 80% LTV cut-off will need to be applied.

Short-term Liquidity Coverage

In order to sustain liquidity, the issuer has to guarantee by law that the CBC can pay any coupon and redemption obligations (interest and principal coverage) on the covered bonds and any claim of other involved parties that rank senior to covered bond holders for the next 180 days. Considering soft-bullet or conditional pass-through covered bonds with a maturity extension of

ING Bank N.V.

Mortgage Covered Bond (Soft Bullet 2) Program

Creditreform C Rating

more than six months, the liquidity buffer has not to be employed for principal payments, for which the extended maturity date will be taken into account.

Stress Tests and Matching

Under the new law, there are no regulatory obligations that require issuers to perform regular stress tests on their covered bond programs since the healthy ratio requirements for a specific covered bond program has been removed. Derivatives contracts (such as currency swaps, interest rate swaps and total return swaps) can be an added in the cover pool exclusively for the risk hedging purposes if the contracts meet certain conditions.

Asset-Liability Mismatch

Asset-liability mismatches ("ALM") arise with different maturities of cover assets and covered bonds. Depending on the issuer and currency of issuance, natural matching - i.e. the congruence of present values – forms the essential approach to reduce ALM risk. In addition, the statutory liquidity coverage requirement for 180 days is a safeguard mechanism to ensure the servicing of pending principal and interest payments.

Under the new legislation, in order to mitigate liquidity risks, banks may issue covered bonds with extendable maturities if, prior to the first issuance, the contractual terms of the covered bond program provide that extension of the maturity may not be made at the discretion of the issuing bank and shall only take place in the event of i) an issuer event of default and ii) a failure by the CBC to meet its obligations. The legislation however does not provide details about the length of maturity extensions and neither specifies the role of covered bondholders and/or the CBC. Banks can determine this contractually. However, the bank issuing covered bonds with extended maturities must provide various information on maturity extension and shall ensure that the maturity date of the covered bond can be determined at all times. A maturity extension shall also not affect the dual recourse and bankruptcy remoteness principles.

Refinancing Costs

CRA's analysis assumes that refinancing gaps due to ALM will be closed by a sale of assets from the cover pool. In doing so, we take into account related costs in the form of a discount to the nominal value. The quantification of this discount is adjusted following an analysis of relevant market data and will be used in our cash flow analysis.

Summary Liquidity and Refinancing Risk

Compared to other jurisdictions, the Dutch covered bonds legislation and the stipulated risk management processes for liquidity risks constitute a comparatively strict framework by which they can be effectively reduced. Refinancing risks, however, can be structurally reduced under the soft bullet repayment structure, and can be additionally cushioned by sufficiently high overcollateralization or short-term cash availability or other liquid funds to bridge the asset-liability mismatches in the portfolio. Therefore, we assess the overall legal provisions on liquidity management for the Dutch covered bond programs as positive which ensures a rating uplift of one (+1) notch.

ESG Criteria

CRA generally takes ESG-relevant factors (environmental, social and governance) into account when assessing Covered Bond ratings. Overall, ESG factors have a significant impact on the current rating of this Covered Bond program. CRA identifies governance factors, in particular, to have a highly significant impact on Covered Bond ratings. Since Covered Bonds are subject to strict legal requirements, regulatory risk plays an important role in assessing the credit rating.

The Dutch covered bond legislation defines clear rules to mitigate risks in particular regarding: insolvency remoteness, asset segregation, investor's special claim vis-à-vis other creditors, the roll and appointment of a special administrator, among other provisions. Additionally, Risk management and internal controls as well as the macroeconomic factors such as hedging strategies, interest rates and yield curve are considered to have a highly significant impact on the assessment of the credit rating. Other individual factors with a potential key rating influence were not identified, and therefore did not affect the final rating.

Credit and Portfolio Risk

Cover pool analysis

The analysis of the cover pool is based on public information which has been made available by the Issuer, in particular the Harmonised Transparency Template ("HTT") as per regulatory requirements. This information was sufficient according to CRA´s rating methodology "Covered Bond Ratings".

At the cut-off-date 30.11.2023, the pool of cover assets consisted of 202,206 debt receivables, of which 100.00% are domiciled in the Netherlands. The total cover pool volume amounted to EUR 44,595.42 m in residential (100.00%), commercial (0.00%) and others (0.00%) loans.

The residential cover pool consists of 202,206 mortgage loans having an unindexed weighted average LTV of 58.83%. The cover pool does not have any non-residential loans. The ten largest debtors of the portfolio total to 0.02%. Table 2 displays additional characteristics of the cover pool:

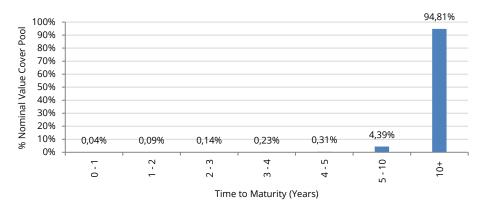
Table 2: Cover pool characteristics | Source: ING Bank

Characteristics	Value
Cover assets	EUR 44,595 m.
Covered bonds outstanding	EUR 32,500 m.
Substitute assets	EUR 0.00 m.
Cover pool composition	
Mortgages	100.00%
Substitute assets	0.00%
Other / Derivative	0.00%
Number of debtors	NR
Mortgages Composition	
Residential	100.00%
Commercial	0.00%
Other	0.00%

Average asset value (Residential)	EUR 220.54 k.
Average asset value (Commercial)	EUR 0.00 k.
Non-performing loans	0.00%
10 biggest debtors	0.02%
WA seasoning	82.56 Months
WA maturity cover pool (WAL)	15.96 Years
WA maturity covered bonds (WAL)	6.06 Years

We have listed an extended view of the composition of the cover pool in the appendix section "Cover pool details". The following chart displays the maturity profile of the cover assets at the cut-off date 30.11.2023 (see figure 2):

Figure 2: Distribution by remaining time to maturity I Source: ING Bank



Maturity profile

The following charts present the cash flow profile of the Issuer (see figure 3 and figure 4):

Figure 3: Cover asset congruence | Source: ING Bank

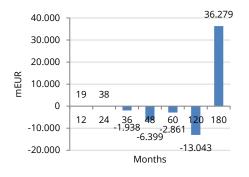
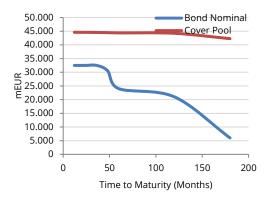


Figure 4: Amortization profile | Source: ING Bank



During its cash flow modelling, CRA has taken into consideration the maturity structure of cover assets and liabilities. This structure was an integral part of the cash flow analysis.

Interest rate and currency risk

The Dutch legal framework allows issuing banks to use derivative instruments in the cover pool to hedge interest rate- and currency risk. However, 3.15% of cover assets have floating interest

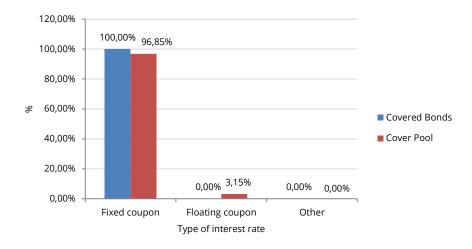
rates, which possess interest rate risks. Since there is no precise information about full interest rate risk hedging on the publicly available documents, CRA applied interest rate stress during the cash flow analysis. Currency risk, regardless that is limited for this program as the cover pool assets and cover bonds are denominated in euros.

Table 3: Program distribution by currency | Source: ING Bank

Currency	Volume	Share (%)
Cover Pool		
EUR	EUR 44,595 m.	100.00%
Covered Bond		
EUR	EUR 32,500 m.	100.00%

Figure 5 shows the types of interest rate used in this program.

Figure 5: Type of interest rate | Source: ING Bank



Credit Risk

The credit risk assessment for Mortgage Covered Bond have been determined in accordance with CRA rating methodology for Covered Bonds by means of historical data and particular parameters from the Covered Bonds.

Due to the high granularity of mortgage pools we have characterized these portfolios as big enough and with a homogeneous composition i.e. ("Large Homogeneous Portfolio", LHP). Furthermore, under that premise we have assumed that it is possible to derive a loss distribution. CRA has used the issuer's historical NPL ratios to derivate a conservative default rate proxy for the approximation through the LHP distribution. For the ING Bank it has been assumed an expected default rate of 0.10% for the LHP. Furthermore, CRA has considered a 15.00% correlation to define the LHP distribution. Table 4 disclosed the expected default rate for each relevant rating level.

In order to derive recovery and loss-severity base case assumption, CRA has used historical data from mortgage price indexes. To determine loan-level recovery assumptions the resulting

ING Bank N.V.

Mortgage Covered Bond (Soft Bullet 2) Program

Creditreform C Rating

stressed recoveries assumptions were compared with the portfolio's existing loan-to-value ratios (LTVs).

Based on the default rates and taking into account the recovery assumptions, the following loss assumptions were determined for the current cover pool. Compared to the last rating update, the expected loss has increased significantly due to the deterioration in stressed recovery assumptions. This is a result of the general decline in the residential real estate market, combined with higher volatility (see Table 4):

Table 4: Cover Pool Base case assumptions | Source: CRA

Rating	Default Rate (%)	Recoveries (%)	Expected Loss (%)
AAA	16.95%	35.58%	10.92%
AA+	15.34%	37.74%	9.55%
AA	12.38%	42.32%	7.14%
AA-	10.35%	46.36%	5.55%
A+	9.52%	48.28%	4.92%
Α	9.52%	48.30%	4.92%
A-	9.06%	49.43%	4.58%

Cash-Flow Analysis

Model Assumptions

Based on public information and using the base case loss assumptions, we implement a scenario-based cash flow model. This model aims to test the ability of the structure to service all covered bonds according to their payment profile in diverse stress scenarios. The CRA cash flow analysis assumes that the Issuer has defaulted, i.e. all obligations will be met using cash flows from the cover pool assets only. We also assume that no additional assets will be added to the cover pool during the wind-down phase.

This program issues covered bonds with soft bullet maturity structure, i.e. a 12 months maturity extension upon the final legal maturity. This characteristic of the covered bonds has been taken into account during our cash-flow analysis.

The cash-flow analysis considers, among other factors, asset value haircuts ("asset-sale discount"), and the possible positive yield spread between covered assets and covered bonds ("yield spreads"). To derive the asset-sale discount, CRA assumes, based on secondary market data, a rating level haircut on the asset value. Furthermore, CRA, using available public information (i.e. issuer's annual accounts), has derived estimations for yield spreads (see table 5):

Table 5: Cash-Flow Model assumptions | Source: CRA

Rating level	Asset-Sale Discount	Yield Spread
AAA	72.75%	1.09%
AA+	67.18%	1.11%
AA	63.59%	1.13%
AA-	60.17%	1.15%
A+	57.55%	1.16%
A	55.39%	1.17%
A-	52.58%	1.18%

ING Bank N.V.

Mortgage Covered Bond (Soft Bullet 2) Program

Creditreform C Rating

Rating Scenarios

In our cash flow model rating scenarios have been tested considering several central input parameters, such as:

- Portfolio composition (diversification, concentration, granularity)
- Probability of default of cover assets
- Correlations of cover assets and systematic risk factors
- Recoveries
- Maturity profile of covered bonds and cover assets (ALM)

Within a AA- rating scenario, the cash flow model showed that obligations can be paid fully and in a timely manner. Overall, the cash flow analysis revealed that the portfolio, given all used information as of 30.11.2023, may ensure the repayment of bonds' nominal capital notwith-standing the occurrence of the presented stressed scenarios.

Overcollateralization Break-Even Analysis

CRA also performed a break-even OC analysis taking into considerations the following drivers: ALM, Loss level, Interest rate spreads, foreign currency mismatches and Recoveries. Performing the break-even OC analysis, we took rating-level specific stressed outcomes into account. Based on these analyses, the maximum OC required for each relevant rating level during the whole period has been presented in table 6.

Table 6: Breakeven Analysis | Source: CRA

Rating Level	Break-Even OC
AA-	34.04%
A+	31.69%
A	30.38%
A-	28.27%
BBB+	26.01%
BBB	23.79%
BBB-	21.43%

Sensitivity Analysis

CRA also evaluates the sensitivity of the structure and program with respect to important input parameters. In particular, the following factors have been varied:

- Credit quality of cover assets
- Recoveries

The following table presents the rating impact of a decline in recoveries and an increase in the credit risk of single debtors. Starting from the best-case, which is represented by our base case assumptions, the analysis reveals the sensitivity of the rating with respect to recovery rates and credit risk. The worst-case scenario, in which we reduce recoveries by 50% and increase credit risk by 50%, the impact can be seen by a change in the implied rating scenario of 3 notches to A- (see Table 7):

ING Bank N.V.

Mortgage Covered Bond (Soft Bullet 2) Program

Creditreform ⊆ Rating

Table 7: Covered Bond Program Sensitivity: Credit Quality und Recovery Rates | Source: CRA

Recovery Defaults	Base Case	-25%	-50%
Base Case	AA-	AA-	AA-
+25%	AA-	A+	A+
+50%	A+	A+	A-

In general, based on the presented cash flow analysis results, the rating of the cover pool within our covered bond program rating has been set at AA-. Consequently, the secondary rating uplift was set at zero (+/-0) notch.

Counterparty Risk

Derivatives

No derivatives in use at present.

Commingling

Incoming cash flows generated from the cover pool will normally be transferred to the Issuer and will be forwarded to the covered bond holders according to the payment terms and conditions. Should the issuer become bankrupt, there is a risk ("commingling risk") that funds may not be returned and commingled with the insolvency estate of the issuer. In order to avoid such risk, the Dutch covered bonds legislation stipulates that the cover assets should be isolated from the general bankruptcy estate (insolvency-free assets) and the ongoing management of the cover pool will be guaranteed by the Security Trustee and the CBC. Under that mandate, the CBC will have the first priority on the up-coming cash flows from the cover pool assets. These cash flows in turn should be used to cover interest and principal payments of the covered bond holders in the event of the Issuer's insolvency.



Appendix

Rating History

Event	Rating Date	Publication Date	Result
Initial Rating	27.01.2022	03.02.2022	AAA / Stable
Rating Update	26.01.2023	31.01.2023	AAA / Stable
Rating Update	19.01.2024	25.01.2024	AAA / Stable

Details Cover Pool

Table 8: Characteristics of Cover Pool | Source: ING Bank

Characteristics	Value
Cover Pool Volume	EUR 44,595 m
Covered Bonds Outstanding	EUR 32,500 m
Substitute Assets	EUR 0 m
Share Derivatives	0.00%
Share Other	0.00%
Substitute Assets breakdown by asset type	
Cash	0.00%
Guaranteed by Supranational/Sovereign agency	0.00%
Central bank	0.00%
Credit institutions	0.00%
Other	0.00%
Substitute Assets breakdown by country	
Issuer country	0.00%
Eurozone	0.00%
Rest European Union	0.00%
European Economic Area	0.00%
Switzerland	0.00%
Australia	0.00%
Brazil	0.00%
Canada	0.00%
Japan	0.00%
Korea	0.00%
New Zealand	0.00%
Singapore	0.00%
US	0.00%
Other	0.00%
Cover Pool Composition	

ING Bank N.V.

Mortgage Covered Bond (Soft Bullet 2) Program

Creditreform ⊆ Rating

Total Substitute Assets 0.00% Other / Derivatives 0.00% Number of Debtors NR Distribution by property use Residential 100.00% Commercial 0.00% Other 0.00% Distribution by Residential type Owner occupied 100.00% Second home/Holiday houses 0.00% Buy-to-let/Non-owner occupied 0.00% Subsidised housing 0.00% Agricultural 0.00% Other 0.00% Distribution by Commercial type Retail 0.00% Office 0.00% Shopping malls 0.00% Industry 0.00% Land 0.00% Distribution by Country (%) Netherlands 100.00 Distribution by Region (%) Friesland 2.70 Denthe 2.42 Overijssel 4.95 Gelderland 11.80 Noord-Holland 22.85 Zeelond 1.44 Brabant 12.41 Utrecht 8.90 Limburg 10.000 Limburg 10.000 Limburg 1.400 Limburg 3.40		Mortgages		100.00%
Other / Derivatives 0.00% Number of Debtors NR Distribution by property use 100.00% Residential 100.00% Other 0.00% Distribution by Residential type 000% Owner occupied 100.00% Second home/Holliday houses 0.00% Buy-to-let/Non-owner occupied 0.00% Subsidised housing 0.00% Other 0.00% Other 0.00% Distribution by Commercial type Retail 0.00% Office 0.00% Hotel/Tourism 0.00% Shopping malls 0.00% Industry 0.00% Other 0.00% Distribution by Country (%) 0.00% Netherlands 100.00 Distribution by Region (%) 2.25 Friesland 2.70 Drenthe 2.42 Overijssel 4.95 Gelderland 11.80 Noord-Hollland 22.85 Zeeland			ssets	
Number of Debtors NR Distribution by property use Residential 100.00% Commercial 0.00% 0.00% Other 0.00% 0.00% Distribution by Residential type 100.00% 0.00% Second home/Holliday houses 0.00% 0.00% Buy-to-let/Non-owner occupied 0.00% 0.00% Subsidised housing 0.00% 0.00% Agricultural 0.00% 0.00% Other 0.00% 0.00% Distribution by Commercial type 0.00% 0.00% Retail 0.00% 0.00% Ghelde/Tourism 0.00% 0.00% Shopping malls 0.00% 0.00% Industry 0.00% 0.00% Land 0.00% 0.00% Other 0.00% 0.00% Distribution by Country (%) 0.00% Netherlands 100.00 Distribution by Region (%) 2.25 Friesland 2.70 Overijssel 4.95				
Distribution by property use Residential 100.00%				
Residential 100.00% Commercial 0.00% Other 0.00% Distribution by Residential type 100.00% Owner occupied 100.00% Second home/Holiday houses 0.00% Buy-to-let/Non-owner occupied 0.00% Subsidised housing 0.00% Agricultural 0.00% Other 0.00% Distribution by Commercial type 8etail Agricultural 0.00% Office 0.00% Hotel/Tourism 0.00% Shopping malls 0.00% Industry 0.00% Land 0.00% Other 0.00% Distribution by Country (%) 0.00% Retarlands 100.00 Distribution by Region (%) 2.25 Friesland 2.70 Drenthe 2.42 Overijssel 4.95 Gelderland 11.80 Noord-Holland 23.76 Zuid-Holland 22.85 Zeeland				
Commercial 0.00% Other 0.00% Distribution by Residential type 100.00% Owner occupied 100.00% Second home/Holiday houses 0.00% Buy-to-let/Non-owner occupied 0.00% Subsidised housing 0.00% Agricultural 0.00% Other 0.00% Distribution by Commercial type 0.00% Retail 0.00% Office 0.00% Hotel/Tourism 0.00% Shopping malls 0.00% Industry 0.00% Land 0.00% Other 0.00% Distribution by Country (%) 100.00 Netherlands 100.00 Distribution by Region (%) 2.25 Friesland 2.70 Drenthe 2.42 Overijssel 4.95 Gelderland 11.80 Noord-Holland 23.76 Zuid-Holland 22.85 Zeeland 1.44 Brabant 12.41 </td <td>Distribution by pro</td> <td></td> <td></td> <td>100 00%</td>	Distribution by pro			100 00%
Other 0.00% Distribution by Residential type 100.00% Owner occupied 100.00% Second home/Holiday houses 0.00% Buy-to-let/Non-owner occupied 0.00% Subsidised housing 0.00% Agricultural 0.00% Other 0.00% Distribution by Commercial type 0.00% Retail 0.00% Office 0.00% Hotel/Tourism 0.00% Shopping malls 0.00% Industry 0.00% Land 0.00% Other 0.00% Distribution by Country (%) 100.00 Distribution by Region (%) 2.25 Friesland 2.70 Drenthe 2.42 Overijssel 4.95 Gelderland 11.80 Noord-Holland 23.76 Zuid-Holland 22.85 Zeeland 1.44 Brabant 12.41 Utrecht 8.90 Limburg 3.40 </td <td></td> <td></td> <td></td> <td></td>				
Distribution by Residential type				
Owner occupied 100.00% Second home/Holiday houses 0.00% Buy-to-let/Non-owner occupied 0.00% Subsidised housing 0.00% Agricultural 0.00% Other 0.00% Distribution by Commercial type Vestail Retail 0.00% Office 0.00% Hotel/Tourism 0.00% Shopping malls 0.00% Industry 0.00% Land 0.00% Other 0.00% Distribution by Country (%) Vestherlands 100.00 Distribution by Region (%) 2.25 Friesland 2.70 Drenthe Overijssel 4.95 Gelderland 11.80 Noord-Holland 23.76 Zuid-Holland 22.85 Zeeland 1.44 Brabant 12.41 Utrecht 8.90 Limburg 3.40				0.0070
Second home/Holiday houses 0.00% Buy-to-let/Non-owner occupied 0.00% Subsidised housing 0.00% Agricultural 0.00% Other 0.00% Distribution by Commercial type Testall Retail 0.00% Office 0.00% Hotel/Tourism 0.00% Shopping malls 0.00% Industry 0.00% Land 0.00% Other 0.00% Distribution by Country (%) 100.00 Netherlands 100.00 Distribution by Region (%) 2.25 Friesland 2.70 Drenthe 2.42 Overijssel 4.95 Gelderland 11.80 Noord-Holland 23.76 Zuid-Holland 22.85 Zeeland 1.44 Brabant 12.41 Utrecht 8.90 Limburg 3.40			100.00%	
Buy-to-let/Non-owner occupied 0.00% Subsidised housing 0.00% Agricultural 0.00% Other 0.00% Distribution by Commercial type *** Retail 0.00% Office 0.00% Hotel/Tourism 0.00% Shopping malls 0.00% Industry 0.00% Land 0.00% Other 0.00% Distribution by Country (%) *** Netherlands 100.00 Distribution by Region (%) *** Groningen 2.25 Friesland 2.70 Drenthe 2.42 Overijssel 4.95 Gelderland 11.80 Noord-Holland 23.76 Zuid-Holland 22.85 Zeeland 1.44 Brabant 12.41 Utrecht 8.90 Limburg 3.40			idav houses	
Subsidised housing 0.00% Agricultural 0.00% Other 0.00% Distribution by Commercial type Retail 0.00% Office 0.00% Hotel/Tourism 0.00% Shopping malls 0.00% Industry 0.00% Under the context of the context				
Agricultural 0.00% Other 0.00% Distribution by Commercial type Retail 0.00% Office 0.00% Hotel/Tourism 0.00% Shopping malls 0.00% Industry 0.00% 0.00% Land 0.00% Other 0.00% Distribution by Country (%) Netherlands 100.00 Distribution by Region (%) Groningen 2.25 Friesland 2.70 Drenthe 2.42 Overijssel 4.95 Gelderland 11.80 Noord-Holland 23.76 Zuid-Holland 22.85 Zeeland 1.44 Brabant 12.41 Utrecht 8.90 Limburg 3.40				
Other 0.00% Distribution by Commercial type 0.00% Retail 0.00% Office 0.00% Hotel/Tourism 0.00% Shopping malls 0.00% Industry 0.00% Land 0.00% Other 0.00% Distribution by Country (%) 100.00 Netherlands 100.00 Distribution by Region (%) 2.25 Friesland 2.70 Drenthe 2.42 Overijssel 4.95 Gelderland 11.80 Noord-Holland 23.76 Zuid-Holland 22.85 Zeeland 1.44 Brabant 12.41 Utrecht 8.90 Limburg 3.40			0	
Distribution by Commercial type Retail 0.00%		_		
Retail 0.00% Office 0.00% Hotel/Tourism 0.00% Shopping malls 0.00% Industry 0.00% Land 0.00% Other 0.00% Distribution by Country (%) 100.00 Distribution by Region (%) 2.25 Friesland 2.70 Drenthe 2.42 Overijssel 4.95 Gelderland 11.80 Noord-Holland 23.76 Zuid-Holland 22.85 Zeeland 1.44 Brabant 12.41 Utrecht 8.90 Limburg 3.40				
Office 0.00% Hotel/Tourism 0.00% Shopping malls 0.00% Industry 0.00% Land 0.00% Other 0.00% Distribution by Country (%) 100.00 Netherlands 100.00 Distribution by Region (%) 2.25 Friesland 2.70 Drenthe 2.42 Overijssel 4.95 Gelderland 11.80 Noord-Holland 23.76 Zuid-Holland 22.85 Zeeland 1.44 Brabant 12.41 Utrecht 8.90 Limburg 3.40				0.00%
Hotel/Tourism 0.00% Shopping malls 0.00%		Office		
Shopping malls 0.00% Industry 0.00% Land 0.00% Other 0.00% Distribution by Country (%) 100.00 Netherlands 100.00 Distribution by Region (%) 2.25 Friesland 2.70 Drenthe 2.42 Overijssel 4.95 Gelderland 11.80 Noord-Holland 23.76 Zuid-Holland 22.85 Zeeland 1.44 Brabant 12.41 Utrecht 8.90 Limburg 3.40				
Industry 0.00% Land 0.00% Other 0.00% Distribution by Country (%) 100.00 Netherlands 100.00 Distribution by Region (%) 2.25 Friesland 2.70 Drenthe 2.42 Overijssel 4.95 Gelderland 11.80 Noord-Holland 23.76 Zuid-Holland 22.85 Zeeland 1.44 Brabant 12.41 Utrecht 8.90 Limburg 3.40				
Land 0.00% Other 0.00% Distribution by Country (%) 100.00 Netherlands 100.00 Distribution by Region (%) 2.25 Friesland 2.70 Drenthe 2.42 Overijssel 4.95 Gelderland 11.80 Noord-Holland 23.76 Zuid-Holland 22.85 Zeeland 1.44 Brabant 12.41 Utrecht 8.90 Limburg 3.40				0.00%
Distribution by Country (%) Netherlands 100.00 Distribution by Region (%) 2.25 Groningen 2.25 Friesland 2.70 Drenthe 2.42 Overijssel 4.95 Gelderland 11.80 Noord-Holland 23.76 Zuid-Holland 22.85 Zeeland 1.44 Brabant 12.41 Utrecht 8.90 Limburg 3.40				0.00%
Netherlands 100.00 Distribution by Region (%) 2.25 Groningen 2.25 Friesland 2.70 Drenthe 2.42 Overijssel 4.95 Gelderland 11.80 Noord-Holland 23.76 Zuid-Holland 22.85 Zeeland 1.44 Brabant 12.41 Utrecht 8.90 Limburg 3.40				0.00%
Oistribution by Region (%) Coroningen 2.25 Friesland 2.70 Drenthe 2.42 Overijssel 4.95 Gelderland 11.80 Noord-Holland 23.76 Zuid-Holland 22.85 Zeeland 1.44 Brabant 12.41 Utrecht 8.90 Limburg 3.40				
Groningen 2.25 Friesland 2.70 Drenthe 2.42 Overijssel 4.95 Gelderland 11.80 Noord-Holland 23.76 Zuid-Holland 22.85 Zeeland 1.44 Brabant 12.41 Utrecht 8.90 Limburg 3.40			Netherlands	100.00
Friesland 2.70 Drenthe 2.42 Overijssel 4.95 Gelderland 11.80 Noord-Holland 23.76 Zuid-Holland 22.85 Zeeland 1.44 Brabant 12.41 Utrecht 8.90 Limburg 3.40		Distribution by Reg	gion (%)	
Drenthe 2.42 Overijssel 4.95 Gelderland 11.80 Noord-Holland 23.76 Zuid-Holland 22.85 Zeeland 1.44 Brabant 12.41 Utrecht 8.90 Limburg 3.40			Groningen	2.25
Overijssel 4.95 Gelderland 11.80 Noord-Holland 23.76 Zuid-Holland 22.85 Zeeland 1.44 Brabant 12.41 Utrecht 8.90 Limburg 3.40			Friesland	2.70
Gelderland11.80Noord-Holland23.76Zuid-Holland22.85Zeeland1.44Brabant12.41Utrecht8.90Limburg3.40			Drenthe	2.42
Noord-Holland 23.76 Zuid-Holland 22.85 Zeeland 1.44 Brabant 12.41 Utrecht 8.90 Limburg 3.40			Overijssel	4.95
Zuid-Holland 22.85 Zeeland 1.44 Brabant 12.41 Utrecht 8.90 Limburg 3.40			Gelderland	11.80
Zeeland 1.44 Brabant 12.41 Utrecht 8.90 Limburg 3.40			Noord-Holland	23.76
Brabant 12.41 Utrecht 8.90 Limburg 3.40			Zuid-Holland	22.85
Utrecht 8.90 Limburg 3.40			Zeeland	1.44
Limburg 3.40			Brabant	12.41
			Utrecht	8.90
Flevoland 3.10			Limburg	3.40
			Flevoland	3.10

Table 9: Participant counterparties | Source: ING Bank

Role	Name	Legal Entity Identifier
Issuer	ING Bank	3TK20IVIUJ8J3ZU0QE75
Servicer	ING Bank N.V.	3TK20IVIUJ8J3ZU0QE75
Account Bank	ING Bank N.V.	3TK20IVIUJ8J3ZU0QE75

Figure 6: Arrears Distribution | Source: ING Bank

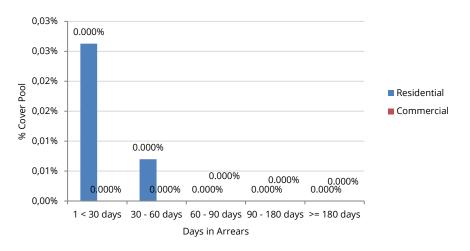
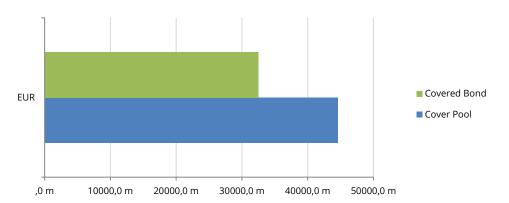


Figure 7: Program currency mismatches | Source: ING Bank

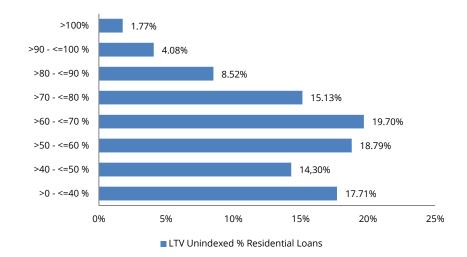


ING Bank N.V.

Mortgage Covered Bond (Soft Bullet 2) Program

Creditreform ⊆ Rating

Figure 8: Unindexed LTV breakdown - residential pool | Source: ING Bank



ING Bank N.V.

Mortgage Covered Bond (Soft Bullet 2) Program

Creditreform C Rating

Key Source of Information

Documents (Date: 30.11.2023)

Issuer

- Audited consolidated annual reports of ING Bank (Group) 2019-2022
- Issuer rating update report dated 29.09.2023
- Miscellaneous Investor Relations Information and Press releases
- Other rating relevant data from eValueRate/CRA databank

Covered Bond and Cover Pool

- HTT Reporting from ING Bank as of 30.11.2023
- Investor Report from ING Bank as of 30.11.2023
- Base Prospectus of ING Soft Bullet 2 Covered Bond Programme dated 24.03.2023
- ING Bank N.V. SB2 CB Programme Supplement dated 03.11.2023
- Market data Mortgage Covered Bond Program

Regulatory and Legal Disclosures

Creditreform Rating AG was neither commissioned by the rating object nor by any other third parties for the rating. The analysis took place on a voluntary basis by Creditreform Rating AG and is to be described in the regulatory sense as an unsolicited rating. The rating was conducted on the basis of Creditreform Rating's "Covered Bond Ratings" methodology (v1.1, April 2022) and "Technical Documentation Portfolio Loss Distributions" (v.1.0, July 2018) in conjunction with Creditreform's basic document "Rating Criteria and Definitions" (v1.3, January 2018). On the subject of ESG (environment, social and governance), Creditreform Rating AG has published the basic document "The Impact of ESG Factors on Credit Ratings" (March 2020).

Unsolicited Credit Rating	
With Rated Entity or Related Third Party Participation	NO
With Access to Internal Documents	NO
With Access to Management	NO

The rating is based on publicly available information and internal evaluation methods for the rated bank and program. The issuer's quantitative analysis is based mainly on the latest annual accounts, interim reports, other information of the bank pertaining to investor relations, and key figures from CRA/eValueRate database. The cover pool's quantitative analysis for the rated Covered Bond Program was based on the "Harmonised Transparency Template" (HTT) published by the ING Bank.

Information on the meaning of a rating category, definition of default and sensitivity analysis of relevant key rating assumptions can be found at "Creditreform Rating AG, Rating Criteria and Definitions":

https://www.creditreform-rating.de/en/about-us/regulatory-requirements.html

This rating was carried out by analysts Philip Michaelis (Senior Analyst) und Qinghang Lin (Analyst) both based in Neuss/Germany. On 19.01.2024, the rating was presented to the rating committee by the analysts and adopted in a resolution. The function of Person Approving Credit Ratings (PAC) was performed by Christian Konieczny (Senior Analyst).

On 19.01.2024, the rating result was communicated to ING Bank, and the preliminary rating report was made available. The Issuer and all relevant parties examined the rating report prior

ING Bank N.V.

Mortgage Covered Bond (Soft Bullet 2) Program

Creditreform C Rating

to publication and were given at least one full working day to appeal the rating committee decision and provide additional information. The rating decision was not amended following this examination.

The rating is subject to one-year monitoring from the creation date (see cover sheet). Within this period, the rating can be updated. After one year at the latest, a follow-up is required to maintain the validity of the rating.

In 2011 Creditreform Rating AG was registered within the European Union according to EU Regulation 1060/2009 (CRA-Regulation). Based on the registration Creditreform Rating AG (CRA) is permitted to issue credit ratings within the EU and is bound to comply with the provisions of the CRA-Regulation.

Endorsement

Creditreform Rating did not endorse the rating according Article 4 (3), CRA-Regulation.

Conflict of Interests

Creditreform Rating AG ensures that the provision of ancillary services does not present conflicts of interest with its credit rating activities and discloses in the final ratings reports any ancillary services provided for the rated entity or any related third party. The following ancillary services were provided for the rated entity or for third parties associated with the rated entity:

In the case of the provision of ancillary services to the rated entity or a related third party, CRA will disclose all ancillary services in the credit rating report of the issuer.

For the complete list of provided rating and credit service ancillaries please refer to the Credit-reform Rating AG's website: https://www.creditreform-rating.de/en/about-us/regulatory-requirements.html#non-core-business-activities.

Rules on the Presentation of Credit Ratings and Rating Outlooks

The approval of credit ratings and rating outlooks follows our internal policies and procedures. In line with our policy "Rating Committee," all credit ratings and rating outlooks are approved by a rating committee based on the principle of unanimity.

To prepare this credit rating, CRA has used following substantially material sources:

- 1. Transaction structure and participants
- 2. Transaction documents
- 3. Issuing documents
- 4. Other rating relevant documentation

There are no other attributes and limitations of the credit rating or rating outlook other than displayed on the CRA website. Furthermore, CRA considers satisfactory the quality and extent of information available on the rated entity. In regard to the rated entity, Creditreform Rating AG regarded available historical data as sufficient.

Between the disclosure of the credit rating to the rated entity and the public disclosure no amendments were made to the credit rating.

Creditreform Covered Bond Rating ING Bank N.V.

Mortgage Covered Bond (Soft Bullet 2) Program

Creditreform C Rating

The rating report and/or Press release indicate the principal methodology or version of methodology that was used in determining the rating, with a reference to its comprehensive description.

In cases where the credit rating is based on more than one methodology, or where reference only to the principal methodology might cause investors to overlook other important aspects of the credit rating, including any significant adjustments and deviations, Creditreform Rating AG explains this fact in the credit rating and indicates how the different methodologies and other aspects are taken into account in the credit rating. This information is integrated in the credit rating report.

The meaning of each rating category, the definition of default or recovery, and any appropriate risk warning, including a sensitivity analysis of the relevant key rating assumptions, such as mathematical or correlation assumptions, accompanied by worst-case scenario credit ratings as well as best-case scenario credit ratings, are explained.

The date at which the credit rating was released for distribution for the first time and when it was last updated including any rating outlooks, is indicated clearly and prominently in the rating report and/or Press Release as a "Rating action"; first release is indicated as "initial rating", other updates are indicated as an "update", "upgrade or downgrade", "not rated", "confirmed", "selective default".

In the case of a rating outlook, the time horizon is provided during which a change in the credit rating is expected. This information is available within the rating report and/or Press Release.

In accordance to Article 11 (2) EU-Regulation (EC) No 1060/2009 registered or certified credit rating agency shall make available in a central repository established by ESMA information on its historical performance data, including the ratings transition frequency, and information about credit ratings issued in the past and on their changes. Requested data are available at the ESMA website: https://cerep.esma.europa.eu/cerep-web/statistics/defaults.xhtml.

An explanatory statement of the meaning of Creditreform's default rates are available in the credit rating methodologies disclosed on the website.

Disclaimer

Any rating performed by Creditreform Rating AG is subject to the Creditreform Rating AG Code of Conduct which has been published on the web pages of Creditreform Rating AG. In this Code of Conduct, Creditreform Rating AG commits itself – systematically and with due diligence – to establish its independent and objective opinion as to the sustainability, risks and opportunities concerning the enterprise or the issue under review.

Future events are uncertain, and forecasts are necessarily based on assessments and assumptions. This rating is therefore no statement of fact, but an opinion. For this reason, Creditreform Rating AG cannot be held liable for the consequences of decisions made on the basis of any of their ratings. Neither should these ratings be construed as recommendations for investors, buyers or sellers. They should only be used by market participants (entrepreneurs, bankers, investors etc.) as one factor among others when arriving at corporate or investment decisions. Ratings are not meant to be used as substitutes for one's own research, inquiries and assessments.

We have assumed that the documents and information made available to us by the client are complete and accurate and that the copies provided to us represent the full and unchanged

ING Bank N.V.

Mortgage Covered Bond (Soft Bullet 2) Program

Creditreform C Rating

contents of the original documents. Creditreform Rating AG assumes no responsibility for the true and fair representation of the original information.

This report is protected by copyright. Any commercial use is prohibited without prior written permission from Creditreform Rating AG. Only the full report may be published in order to prevent distortion of the report's overall assessment. Excerpts may only be used with the express consent of Creditreform Rating AG. Publication of the report without the consent of Creditreform Rating AG is prohibited. Only ratings published on the Creditreform Rating AG web pages remain valid.

Creditreform Rating AG

Contacts

Creditreform Rating AG

Europadamm 2-6 D - 41460 Neuss

Fon +49 (0) 2131 / 109-626 Fax +49 (0) 2131 / 109-627 E-Mail info@creditreform-rating.de Internet www.creditreform-rating.de

CEO:

Dr. Michael Munsch Chairman of the board: Michael Bruns

HRB 10522, Amtsgericht Neuss